Full length Research paper

Influence of different priming treatments on emergence and seedling growth of jeera

Abhinav Dayal¹, Pabba Hima Kumar¹, Sasya Nagar²,Neha Thomas³, G.M.Lal⁴, Prashantkumar rai⁵

Department of Genetics and Plant Breeding. Naini, SHUATS, Prayagraj, (Uttar Pradesh), India.

Accepted 12th October, 2021.

The present investigation was carried out at seed testing Laboratory of the Department of Genetics and Plant Breeding, Sam Higginbottom University of Agriculture, Technology & Science Allahabad, Uttar Pradesh during Rabi 2020-2021. The experiment laid out in a Completely Randomized Design. Jeera seeds (Variety) was subjected to various various pre sowing treatments like GA₃, PEG(6000), Salicylic acid, IAA, mancozeb, thiram, Nacl, Cacl2, Kno3, Curry leaf extract, neem leaf extract, ginger extract at various concentrations along with distilled water control.The laboratory data collected for various parameters germination percentage, root length, shoot length, seedling length, seedling fresh weight, seedling dry weight, seed vigour index I, seed vigour index II.The study revealed that jeera seeds primed with (GA₃ 50 ppm) showed maximum germination percent of (93.09), root length (7.23cm), shoot length (9.45cm), seedling length (16.68cm), seedling fresh weight (4.51g), seedling dry weight (0.49g), vigour index I (1552.41), vigour index II (45.99) increased. GA₃was found to be the best seed treatment for seedling characteristics of both Jeera seeds followed by (Mancozeb 2g/kg), (Ginger extract 3%).

Key words: Jeera seeds, Salicylic acid, ginger extract, mancozeb, thiram, Curry leaf extract.

INTRODUCTION

Cumin commonly known as Jeera (Cuminum cyminum L.) is grown extensively in Rajasthan, Gujarat and Haryana during rabi season and together accounts for over 85% of the total production of cumin seed, out of which Rajasthan state alone contribute around 52% of the total national production (Mahajan et al., 2013). It covers and contribute 1.7 lakh ha area and 29365 tons production in the state respectively (Rowniyar et al., 2021).Cumin seeds and oils are used in culinary preparations for flavouring vegetable, pickles, soup, sauces, cheese and seasoning of breads, cakes and biscuits (Lim et al., 2013). It is also valued for its typical pleasant aroma from its volatile or essential oil (2.3 to 4.8%) (Mahajan et al., 2013). Apart from its culinary value, cumin is also extensively used in ayurvedic medicines.

In India, cumin seed is a rabi crop sown in october november and harvested in february. cumin is grown from seed. A hot climate is preferred, but it can be grown in cooler regions if started under glass in spring. A sandy soil is best; when the seedlings have hardened, transplant carefully to a sunny aspect, planting out 15cm (6 in) apart.

Cut the plants when the seeds turn to brown, thresh and dry like the other Umbelliferae (Sharifi *et al.*, 2021).

The impact of PGRs in manipulating physiological processes in crop production include germination, vigour, nutrient uptake from soil, photosynthesis, respiration, partitioning of assimilate, growth suppression, defoliation and post-harvest ripening (Sivakumar *et al.*, 2005).

The role of salicylic acid in enzymatic activity and in abiotic stress tolerance such as heat, and osmotic stress (Khan et al., 2018) has been reported. Studies on Vigna radiata have shown that salicylic acid could be used as a potential growth regulator to improve salinity stress (Hegazi *et al.*, 2007).

OBJECTIVES

To study was undertaken to study the influence of priming on emergence and seedling growth of jeera.

To find out suitable treatment of jeera crop.

MATERIALS AND METHODS

The experiment were be laid out in completely Randomized Design with 13 treatments and 4 replications.

Jeera seeds (Variety) are subjected to various various pre sowing treatments like GA₃, PEG(6000), salicylic acid, IAA, mancozeb, thiram, Nacl, Cacl2, Kno3, Curry leaf extract, neem leaf extract, Ginger extract at various concentrations along with distilled water control.

After completion of pre-sowing treatments hundred seeds of each treatment were placed for germination in four replications in completely randomized design (CRD). The between paper methods used for samples and placed them in germination chamber at 25°C temperature. The laboratory data collected for germination percentage, root length, shoot length, seedling length, seedling fresh weight, seedling dry

weight, seed vigour index I, seed vigour index II.

RESULTS AND DISCUSSION

All the treatments were significantly differ from each other.

Effect of priming on germination percent

The maximum germination percent (93.09) was recorded with (T1) GA3 50 ppm followed by (T5) mancozeb 2gm/kg (90.70) and (T12) Ginger extract 3% (90.59) were found at par.Whereas minimum germination percent recorded (control)T0 in (79.78). This experiment provided information about germination percent will be increased when it will be treated with GA3 50 ppm of jeera seed than other treatments. This results showed similar findings of Mishra et al., (2021), Keikha et al., (2017), Dmytruk et al., (2016).

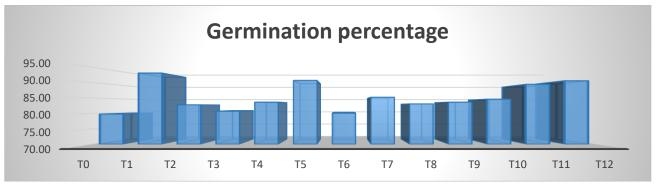


Figure1: Germination % as influence by different priming treatments on jeera seeds

Effect of priming on root length

The maximum amount of root length (7.23) recorded with T1 (GA3 50 ppm) followed by (T5) mancozeb 2gm/kg (7.16) and (T12) Ginger extract 3% (7.05) were found at par. Whereas minimum root length (5.62) recorded with (control). This experiment provided information about root length will be increased when it will be treated with GA3 50 ppm of jeera seed than other treatments. This results showed similar findings of Ahmad *et al.*, (2021), Shruthi *et al.*, (2018), Ma *et al.*, (2018).

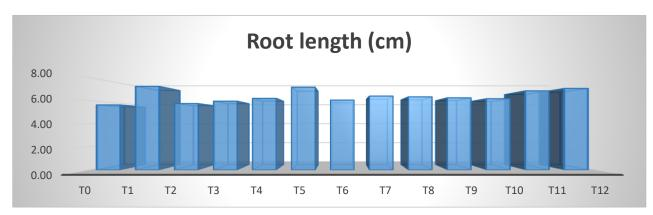


Figure2a: Root length as influence by different priming treatments on jeera seeds

Effect of priming on shoot length

The maximum shoot length (9.45) was recorded with T1 (GA3 50 ppm) followed by (T5) mancozeb 2gm/kg (9.38) and (T12) Ginger extract 3% (9.27) were found at par. Whereas minimum shoot length (7.96) recorded

with T0 (control). This experiment provided information about shoot length will be increased when it will be treated with GA3 50 ppm of jeera seed than other treatments. This results showed similar findings Rafique *et al.*, (2021), Tsegay *et al.*, (2018), Sisodia *et al.*, (2018).

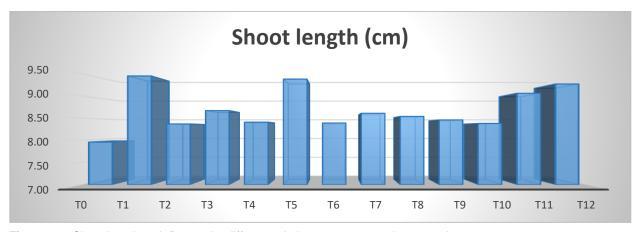


Figure 3a: Shoot length as influence by different priming treatments on jeera seeds

Effect of priming on seedling length

The maximum seedling length (16.68) was recorded with T1 (GA₃ 50 ppm) followed by (T5) mancozeb 2gm/kg (16.54) and (T12) Ginger extract 3% (16.32) were found at par. Whereas minimum seedling length

(13.58) recorded with T0 (control). This experiment provided information about seedling length will be increased when it will be treated withGA₃ 50 ppm of jeera seed than other treatments. This results showed similar findings Afzal *et al.*, (2020), Sarika *et al.*, (2013), LI *et al.*, (2010).

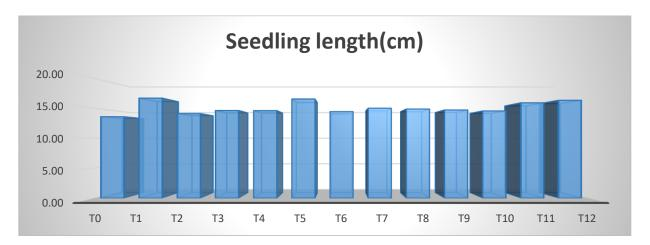


Figure 4a: Seedling length as influence by different priming treatments on jeera seeds

Effect of priming on seedling fresh weight

The maximum seedling fresh weight (4.51) was recorded with T1 (GA3 50 ppm) followed by (T5) mancozeb 2gm/kg (4.44) and (T12) Ginger extract 3% (4.33) were found at par. Whereas minimum seedling fresh weight (2.71) recorded with T0 (control). This experiment provided information about seedling fresh weight will be increased when it will be treated with GA3 50 ppm of jeera seed than other treatments. This results showed similar findings of Thejeshwini *et al.*, (2019), Sajjan *et al.*, (2017), Afzl*et al.*, (2008).

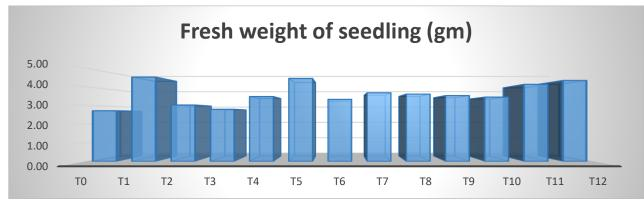


Figure 5a: Seedling fresh weight as influence by different priming treatments on jeera seeds

Effect of priming on seedling dry weight

The maximum seedling dry weight (0.49) was recorded with T1 (GA3 50 ppm) followed by (T5) mancozeb 2gm/kg (0.64) and (T12) Ginger extract 3% (0.87) were found at par. Whereas minimum seedling dry weight

(0.33) recorded with T0 (control). This experiment provided information about seedling dry weight will be increased when it will be treated with GA3 50 ppm of jeera seed than other treatments. This results showed similar findings of Arun *et al.*, (2017), Rogis*et al.*, (2004), Sarkar *et al.*, (2002).

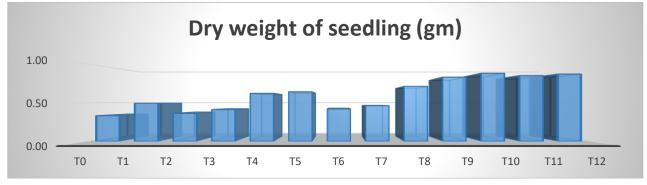


Figure 6a: Seedling dry weight as influence by different priming treatments on jeera seeds

Effect of priming on seed vigour index I

The maximum seed vigour index I (1552.41)was recorded with T1 (GA3 50 ppm) followed by (T5) mancozeb 2gm/kg (1449.86) and (T12) Ginger extract 3% (1478.11) were found at par. Whereas minimum seed vigour index I (1083.13) recorded with T0

(control). This experiment provided information about seed vigour index I will be increased when it will be treated with GA3 50 ppm of jeera seed than other treatments. This results showed similar findings of Sisodia *et al.*, (2018), Rajala *et al.*, (2001), Kang *et al.*, (2000).

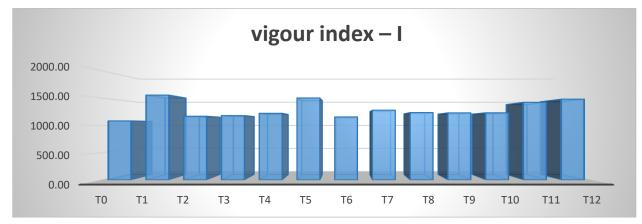


Figure 7a: Seed vigour index I as influence by different priming treatments on jeera seeds

Effect of priming on seed vigour index II

The maximum amount of seed vigour index II (45.99) recorded with T1 (GA3 50 ppm) followed by (T5) mancozeb 2gm/kg (58.19) and (T12) Ginger extract 3% (78.95) were found at par. Whereas minimum seed

vigour index II (26.45) recorded with T0 (control). This experiment provided information about seed vigour index II will be increased when it will be treated with GA3 50 ppm of jeera seed than other treatments. This results showed similar findings of Tsegay *et al.*, (2018), LI *et al.*, (2010), Sarika *et al.*, (2013).

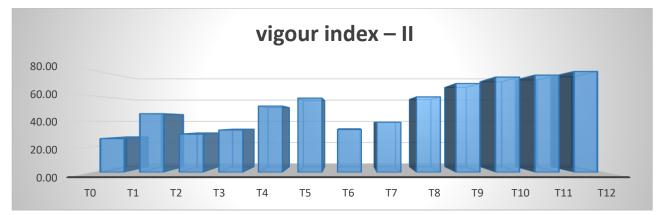


Figure 8a: Seed vigour index II as influence by different priming treatments on jeera seeds

CONCLUSION

The study reveals that jeera seeds primed with T1 (GA₃ 50 ppm) germination % (93.09), root length (7.23cm), shoot length (9.45cm), seedling length (16.68cm), seedling fresh weight (4.51g), seedling dry weight (0.49g), vigour index I (1552.41), vigour index II (45.99) increased. GA₃showed better performance on Jeera seeds followed by T5 (Mancozeb 2g/kg), T12 (Ginger extract 3%). GA₃ 50 ppm contributing to enhance all the

seedling growth parameterswhereas minimum observed in T0 control.

ACKNOWLEDGEMENTS

The study is a part of my M.Sc. work under the control of the Department of Genetics and Plant Breeding, Naini Agricultural Institute, Sam Higginbottom University of Agriculture, Technology and Sciences, Prayagraj (U.P.). The authors duly acknowledge the support.

Kumar et al 234

Table.1 Mean performance of lab parameters for Jeera

Treatments	Chemicals	Concentration	Germination percentage	Root length (cm)	Shoot length (cm)	Seedling length(cm)	Fresh weight of seedling (gm)	Dry weight of seedling (gm)	Seed vigour index – I	Seed vigour index – II
To	-	-	79.78	5.62	7.96	13.58	2.71	0.33	1083	26.45
T 1	GA3	50ppm	93.09	7.23	9.45	16.68	4.51	0.49	1552	45.99
T ₂	PEG(6000)	75ppm	82.79	5.74	8.37	14.11	3.02	0.36	1167	29.93
T ₃	Salicylic acid	100ppm	80.71	5.95	8.67	14.62	2.79	0.41	1179	33.21
T ₄	IAA	50ppm	83.66	6.19	8.41	14.60	3.47	0.62	1221	52.00
T ₅	Mancozeb	2gm/kg	90.70	7.16	9.38	16.54	4.44	0.64	1499	58.19
T ₆	Thiram	3gm/kg	80.07	6.04	8.39	14.43	3.32	0.42	1155	33.55
T ₇	Nacl	2gm/kg	85.24	6.39	8.61	15.00	3.67	0.46	1278	39.34
T ₈	Cacl ₂	3gm/kg	83.09	6.32	8.54	14.86	3.60	0.71	1234	59.12
Т9	Kno₃	3gm/kg	83.66	6.24	8.46	14.70	3.52	0.83	1229	69.57
T ₁₀	Curry leaf extract	3%	84.62	6.16	8.38	14.54	3.44	0.88	1230	74.59
T 11	Neem leaf extract	5%	89.43	6.84	9.06	15.90	4.12	0.85	1421	76.15
T ₁₂	Ginger extract	3%	90.59	7.05	9.27	16.32	4.33	0.87	1478	78.95
		MEAN	85.19	6.38	8.69	15.06	3.61	0.61	1287.02	52.08
	Range	MIN	79.78	5.62	7.96	13.58	2.71	0.33	1083.13	26.45
		MAX	93.09	7.23	9.45	16.68	4.51	0.88	1552.41	78.95
		CV	3.05	4.15	2.26	4.59	4.21	2.29	7.66	5.36
		SED	2.07	1.06	1.22	1.39	0.56	0.23	3.76	2.40
		CD at 5%	4.52	2.31	2.66	3.03	1.22	0.50	8.20	5.23
		CD at 1%	5.62	2.87	3.30	3.76	1.52	0.62	10.19	6.50

REFERENCES

- Afzal I, SMA Basra, NAZIR A, Mumtaz AC, Ejaz AW, Abdul K (2002). "Effect of priming and growth regulator treatments on emergence and seedling growth of hybrid maize (Zea mays L.)." *Int. J. Agric. Biol* 4 (2):303-306.
- Afzal I, SMA Basra, M Shahid, Muhammad Farooq, M Saleem (2008). "Priming enhances germination of spring maize (Zea mays L.) under cool conditions." Seed Science and Technology 36 (2):497-503.
- Ahmad L, Razia KZ (2018). "Effect of Chemical and Biological Treatment for the Control Seed-Borne Mycoflora of Barley (Hordeum vulgare L.)." Acta Scientific Agriculture (ISSN: 2581-365X) 2 (6).
- Arun, MN, K Bhanuprakash, S Shankar Hebbar, T Senthivel (2017). "Effects of seed priming on biochemical parameters and seed germination in cowpea [Vigna unguiculata (L.) Walp]." Legume Research-An International Journal 40 (3):562-570.
- Bray, CM, PA Davison, M Ashraf, R_M Taylor (1989). "Biochemical changes during osmopriming of leek seeds." *Annals of botany* 63 (1):185-193.
- DAHAL PEETAMBAR, KENT J BRADFORD (1990). "Effects of priming and endosperm integrity on seed germination rates of tomato genotypes: II. Germination at reduced water Dmytruk, MV, NV Vasyliv, IV Derkach, IM Mykiyevych, and ND Romanyuk. 2016. "Effects of seed priming with growth regulator biolan on salt tolerance of Pisum sativum L." Біологічні студії (10,№ 3-4):107-118.potential." *Journal of Experimental Botany* 41 (11):1441-1453.
- Hegazi, Amira M, Amal M El-Shraiy. (2007). "Impact of salicylic acid and paclobutrazol exogenous application on the growth, yield and nodule formation of common bean." *Aus. J. Bas. Appli. Sci* 1 (4):834-840.
- Jamil Muhammad, Eui Shik Rha (2007). "Gibberellic acid (GA3) enhance seed water uptake, germination and early seedling growth in sugar beet under salt stress." *Pakistan Journal of Biological Sciences* 10 (4):654-658.
- Kang, Jum-Soon, In-Soo Choi (2006). "Effect of plant growth regulators and seed priming treatment on the germination and early growth of snapdragon (Antirrhinum majus L.)." Journal of Life Science 16 (3):493-499.
- Keikha, Mojtaba, Mohsen Noori, Abbas Keshtehgar. (2017). "Effect of salicylic acid and gibberellin on yield and yield components of Mungbean (Vigna radiata)." Iranian Journal Pulses Research 7 (2):138-151.
- Li, Z, GY Lu, XK Zhang, CS Zou, Y Cheng, PY Zheng (2010). "Improving drought tolerance of germinating seeds by exogenous application of gibberellic acid (GA3) in rapeseed (Brassica napus L.)." Seed Science and Technology 38 (2):432-440.
- Lim TK (2013). "Cuminum cyminum." In Edible Medicinal And Non-Medicinal Plants, 19-35. Springer.

- Ma Hong-Yuan, Dan-Dan Zhao, Qiu-Rui Ning, Ji-Ping Wei, Yang Li, Ming-Ming Wang, Xiao-Long Liu, Chang-Jie Jiang, Zheng-Wei Liang (2018). "A multiyear beneficial effect of seed priming with gibberellic acid-3 (ga 3) on plant growth and production in a perennial grass, Leymus chinensis." Scientific reports 8 (1):1-9.
- Mahajan Sunil S, RN Kumawat, RS Mertia (2012). "Organic seed production of cumin (Cuminum cyminum L.) with foliar application of Panchgavya and plant leaf extracts in arid western rajasthan." *International J. Seed Spices* 2 (2):19-26.
- Mishra Bhupender, RK Yadav, Sumant Pratap Singh, Alok Kumar Singh, AK Singh (2021). "Effect of foliar application of plant growth regulators on growth and development, biochemical changes and yield of mung bean (Vigna radiata L.)." *Journal of pharmacognosy and phytochemistry* 10 (1):2789-2794.
- Patel Manish, Arnab Gupta, I India (2000). Seed Enhancements: The Next Frontier.
- Rajala, Ari, Pirjo Peltonen-Sainio (2001). "Plant growth regulator effects on spring cereal root and shoot growth." Agronomy journal 93 (4):936-943.
- Rafique Munazza, Muhammad Naveed, Adnan Mustafa, Saleem Akhtar, Muneeb Munawar, Sadia Kaukab, Hayssam M Ali, Manzer H Siddiqui, Mohamed ZM Salem (2021). "The combined effects of gibberellic acid and rhizobium on growth, yield and nutritional status in chickpea (Cicer arietinum L.)." *Agronomy* 11 (1):105.
- Rowniyar, Ajit Kumar, Hema Yadav (2021). "PRODUCTION PERFORMANCE OF CUMIN IN RAJASTHAN." *Jamshedpur Research Review*.
- Rogis C, LR Gibson, AD Knapp, R Horton (2004). "Can solid matrix priming with GA3 break seed dormancy in eastern gamagrass?" Rangeland Ecology and Management 57 (6):656-660.
- Sarkar ,Pulak Kumar, Md Shahidul Haque, M Abdul Karim (2002). "Effects of GA and IAA and their frequency of application on morphology, yield 3." Pakistan Journal of Agronomy 1 (4):119-122.
- Sarika G, GV Basavaraju, K Bhanuprakash, BC Chaanakeshava, R Paramesh, BN Radha (2013). "Investigations on seed viability and vigour of aged seeds by priming in French bean (Phaseolus vulgaris L.)." Vegetable Science 40 (2):169-174.
- Salah Sheteiwy Mohamed, Guan Yajing, Cao Dongdong, Li Jie, Nawaz Aamir, Hu Qijuan, Hu Weimin, Ning Mingyu, Hu Jin (2015). "Seed priming with polyethylene glycol regulating the physiological and molecular mechanism in rice (Oryza sativa L.) under nano-ZnO stress." *Scientific reports* 5 (1):1-14.
- Sajjan Ashok S, MS Dhanelappagol, RB Jolli (2017). "Seed quality enhancement through seed priming in pigeonpea [Cajanus cajan (L.) Millsp.]." Legum Res 40 (1):173-177.
- Sisodia Anjana, Minakshi Padhi, AK Pal, Kayan Barman, Anil K Singh (2018). "Seed priming on germination, growth and flowering in flowers and

ornamental trees." In *Advances in seed priming*, 263-288. Springer.

- Sivakumar R, GK Nandhitha (2017). "Impact of PGRS and nutrients p re-soaking on seed germination and seedling characters of mung bean under salt stress." *Legume Research-An International Journal* 40 (1):125-131.
- Shruthi K, Balakrishna P, Sreeramu BS (2018). THE EFFECTS OF SEED TREATMENTS ON GERMINATION AND OTHER SEED QUALITY ATTRIBUTES OF ROSELLA. International Journal of Science, Environment and Technology, 7(1): 201 – 206
- Thejeshwini B, A Manohar Rao, M Hanuman Nayak, Razia Sultana (2019). "Effect of seed priming on plant growth and bulb yield in onion (Allium cepa L.)." *Int J Curr Microbiol App Sci* 8 (1):1242-1249.
- Tsegay Berhanu Abraha, Melkamu Andargie (2018). "Seed Priming with Gibberellic Acid (GA 3) Alleviates Salinity Induced Inhibition of Germination and Seedling Growth of Zea mays L., Pisum sativum Var. abyssinicum A. Braun and Lathyrus sativus L." *Journal of Crop Science and Biotechnology* 21 (3):261-267.